DPS50 60 Watts

Total Power: 30 -Input Voltage: 90 -127 # of Outputs: Sing

30 - 60 Watts 90 - 264 VAC 127 - 300 VDC Single





Special Features

- CE Mark EMC & LVD
- Universal AC input
- Fully regulated output
- Overload and short circuit protection
- Internal remote sense to the output plug
- Constant voltage
- High efficiency
- High MTBF
- IEC320 AC receptacle, 3 pin (type C14)
- Built in EMI filter (CISPR 22 Class B)
- LED power good indicator
- Input power <74 watts
- Complies with EN61000-3-2

Safety

UL	UL 60950-1
CSA	CSA-C22.2 no.60950-1
VDE	EN60950-1
CE	EMC & LVD
CB	Certificate and report
PSE	Denan 06-03051012

Electrical Specifications

Input					
Input range	90-264 VAC (wide range) 127 - 300 VDC				
Frequency	47-440 Hz				
Inrush current	<60A @ 230 VAC, cold start @ 25C				
Input current	<2.0A rms @ 115 VAC; <1A @ 230 VAC				
Efficiency	80% @ full load typical, @115VAC				
EMI/RFI	FCC Part 15, Subpart B Class B & EN55022 (CISPR 22) Class B				
Safety ground leakage current	0.5mA @ 50/60 Hz, 264 VAC input				
Output					
Maximum Power (Po)	60W (DPS52, 30W)				
Hold-up time	10ms. typical at full load @ 115VAC				
Overvoltage protection	20% - 45% above nominal output maximum Latching type, recycle AC to reset.				
Overload protection	Output short circuit protection auto recover Overload protected @ 120 - 150% above maximum rating				
Cable/connector	DC cable with 2.5mm center plug DC plug center +v DC plug outer -v				

Environmental Specifications

Operating temperature:	0° to +40°C ambient. Derate each output as 2.5% per degree from 40°C to 60°C20°C start up
Storage temperature:	-40°C to +85°C
Electromagnetic susceptibility:	Designed to meet EN61000-4, -2, -3, -4, -5, -6, -8, -11, level 3
Humidity:	Operating; non-condensing 10% to 90% RH
Vibration:	Three orthogonal axes, 3 sweeps per axe at 1 oct/min. 2G peak 8Hz to 500Hz, operational
MTBF demonstrated:	>550,000 hours at full load and 25°C ambient conditions





Rev. 09.21.06 DPS50 1 of 2

Ordering Information

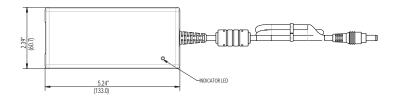
_								
Model Number	Maximum Power	Output Voltage	Maximum Load	Peak Load ¹	Regulation ²	Ripple P/P (PARD) ³		
DPS52	30W	5V	6A	6.5A	±2%	50mV		
DPS53	60W	12V	5A	5.4A	±2%	120mV		
DPS54	60W	15V	4A	4.3A	±2%	150mV		
DPS55	60W	24V	2.5A	2.7A	±2%	240mV		
DPS58	60W	48V	1.25A	1.35A	±2%	480mV		

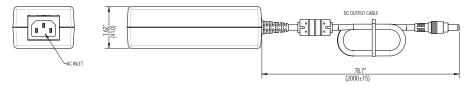
1. Peak-to-peak with 20MHz bandwidth and 10μ F tantalum capacitor in parallel with a 0.1 μ F capacitor.

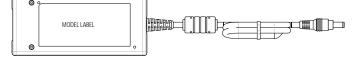
2. At 25°C including initial tolerance, line voltage, load currents and output voltages adjusted to factory settings.

3. Peak-to-peak with 20MHz bandwidth and 10μ F (tantalum capacitor) in parallel with a 0.1μ F capacitor at rated line voltage and load ranges.

Mechanical Drawing







Notes:

- 1. Specifications subject to change without notice.
- 2. All dimensions in inches (mm), tolerance is ± 0.02 " (± 0.5 mm)
- 3. Warranty: 1 year
- 4. Weight: 1.06 lb./ .48 kg
- 5. AC input power cord sold separately.
- 6. Specifications are for convection rating at factory settings at 115VAC input, 25° C unless otherwise stated

Astec Power

5810 Van Allen Way Carlsbad, CA 92008 USA Telephone: +1 760 930 4600 Facsimile: +1 760 930 0698 Technical Support: +1 888 41 ASTEC or +1 407 241 2752

Rev. 09.21.06 DPS50

2 of 2

Waterfront Business Park Merry Hill, Dudley West Midlands, DY5 1LX United Kingdom Telephone: +44 (0) 1384 842 211 Facsimile: +44 (0) 1384 843 355

Units 2111-2116, Level 21 Tower 1, Metroplaza 223, Hing Fong Road Kwai Fong, New Territories Hong Kong Telephone: +852 2437 9662 Facsimile: +852 2402 4426

For global contact, visit:


www.astecpower.com technicalsupport@astec.com

While every precaution has been taken to ensure accuracy and completeness in this literature, Astec Power assumes no responsibility, and disclaims all liability for damages resulting from use of this information or for any errors or omissions.

Printed in USA

Emerson Network Power.

The global leader in enabling business-critical continuity.



Site Monitoring and Services

EmersonNetworkPower. com

Emerson Network Power and the Emerson Network Power logo are trademarks and service marks of Emerson Electric Co. ©2006 Emerson Electric Co.