



Miniature, 1" x 1" 5 Watt, DC/DC Converters

Features

- Small size, 1" x 1" x 0.45"
- Full 5 Watts output power
- No external components required

full details go to **urata-ps.com/roh**:

- Drop-in replacements for many standard, 2" x 1" DC/DC's
- Wide input voltage ranges: 18-36V or 36-72V
- 5, 12, or 15V outputs
- Guaranteed efficiencies to 80%
- Fully regulated and isolated (1000Vdc guaranteed)
- Output overvoltage protection and current limiting
- -25 to +95°C operating temperature
- Shielded cases (5 sides)
- UL 1950, CSA 22.2 No. 234, IEC 950
- Modifications and customs for OEM's

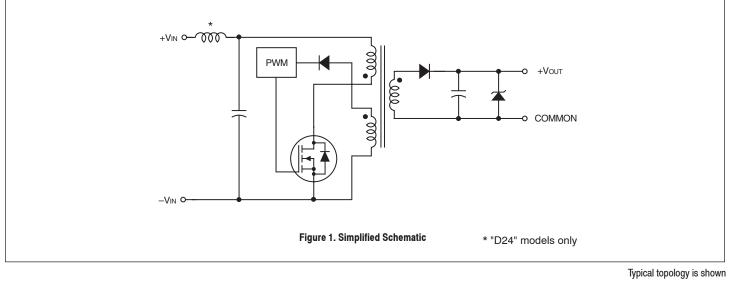
The migration to distributed power is accelerating. The critical need for accurate voltages, tight regulation and rapid transient response is propelling the move to power processing at the "point-of-use" with low-power DC/DC converters physically located right at their loads.

DATEL's miniature, full featured, 5 Watt UWR Models were specifically designed for today's demanding distributed power architectures in aerospace, marine, telecom and computer applications. The converters' low cost, small size (1" x 1" x 0.45") and full 5 Watt output capability give system architects unprecedented design and layout flexibility.

Occupying less than 0.5in³ total volume, these extremely compact, fully regulated and isolated (1000Vdc guaranteed) modules are available with either 5, 12 or 15 Volt outputs. Input voltage ranges are either 18-36 Volts ("D24" models) or 36-72 Volts ("D48" models).

Although their overall size is 50-75% smaller than many similarly rated power modules, these 1" \times 1" UWR Models are exact, drop-in, pin-for-pin replacements for many standard 2" \times 1" and 2" \times 2", 5 Watt modules. They achieve their small size and low cost by exploiting a novel feedback approach that does not depend upon traditional optocoupler techniques.

All models are 5-side shielded and have a non-conductive baseplate that permits pc-card runs to be placed beneath the package. Units are assembled using high-speed automated SMT techniques and are fully encapsulated with thermally conductive potting compound. Every unit is electrically tested before and after encapsulation, 100% burned-in under full load, hi-pot tested, and final-electrical tested prior to shipment. Every unit meets DATEL's traditional high standards for quality and long-term reliability.





www.murata-ps.com

Technical enquiries email: sales@murata-ps.com, tel: +1 508 339 3000

UWR Models

Single Output, Miniature, 1" x 1", 5 Watt, DC/DC Converters

Performance Specifications and Ordering Guide ①

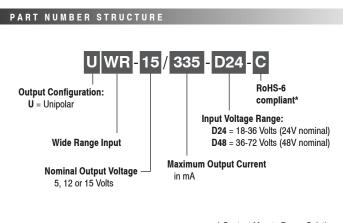
Input Output Package **Regulation (Max.)** IN (4) Vout Іоит **Ripple/Noise** 2 VIN Nom. Range Efficiency (Case, (mA, Max.) Load 3 (mA, Max.) (Volts) Line Model (mVp-p, Max.) (Volts) (Volts) (Min.) Pinout) ±2% UWR-5/1000-D24 1000 C7, P3 5 120 +2% 24 18-36 25/282 75% UWR-5/1000-D48 5 1000 120 ±2% ±2% 48 36-72 25/141 75% C7, P3 UWR-12/420-D24 C7, P3 12 420 150 ±2% 24 18-36 25/265 80% +2% UWR-12/420-D48 12 420 150 ±2% ±2% 48 36-72 25/133 80% C7, P3 UWR-15/335-D24 80% C7, P3 15 335 150 24 18-36 25/264 ±2% ±2% UWR-15/335-D48 335 48 80% C7, P3 15 150 ±2% ±2% 36-72 25/132

 \odot Typical at TA = +25°C under nominal line voltage and full-load conditions unless otherwise noted.

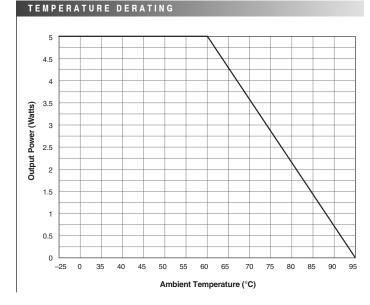
@ Ripple/Noise (R/N) measured over a 20MHz bandwidth.

 $\ensuremath{\textcircled{}}$ 3 20% to 100% load.

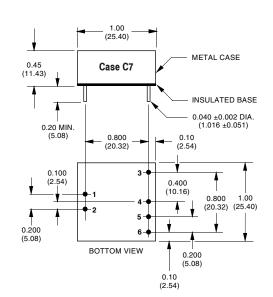
④ Nominal line voltage, no-load/full-load conditions.



* Contact Murata Power Solutions (Datel) for availability.



MECHANICAL SPECIFICATIONS



I/C	I/O Connections		
Pin	Function P3		
1	+Input		
2	–Input		
3	+Output		
4	No Pin		
5	No Pin		
6	Common		

Notes:

For "D24" models, the case is connected to pin 2 (–ViN).

For "D48" models, the case is connected to pin 1 $(+V_{IN})$.



www.murata-ps.com

Performance/Functional Specifications

Typical @ TA = +25°C under nominal line voltage and full-load conditions, unless noted.

Input		
Input Voltage Range:		
"D24" Models	18-36 Volts (24V nominal)	
"D48" Models	36-72 Volts (48V nominal)	
Input Current	See Ordering Guide	
Input Filter Type ②	LC on "D24" models	
	C on "D48" models	
Reverse-Polarity Protection	Yes (Instantaneous, 6A maximum)	
0	Putput	
Vout Accuracy (50% load):		
5V Outputs	±1.5%, maximum	
12/15V Outputs	±1%, maximum	
Temperature Coefficient	±0.02% per °C	
Ripple/Noise (20MHz BW) 2	See Ordering Guide	
Line Regulation	See Ordering Guide	
Load Regulation	See Ordering Guide	
Efficiency	See Ordering Guide	
Isolation Voltage ③	1000Vdc, minimum	
Current Limiting	Auto-recovery	
Overvoltage Protection	Zener/transorb clamp	
Dynamic (Characteristics	
Transient Response (50% load step)	500 μ sec max. to ±2% of final value	
Switching Frequency	170kHz (±10kHz)	
Envir	onmental	
Operating Temperature (Ambient): ④		
Without Derating	–25 to +60°C	
With Derating	to +95°C (See Derating Curve)	
Storage Temperature	–55 to +125°C	
Flammability	UL94V-0	
Pi	nysical	
Dimensions	1" x 1" x 0.45" (25.4 x 25.4 x 11.4mm)	
Shielding	5-sided	
Case Connection:		
"D24" Models	Pin 2 (–Vi)	
"D48" Models	Pin 1 (+Vℕ)	
Case Material	Corrosion resistant steel with	
	non-conductive,epoxy-based, black	
	enamel finish and plastic baseplate	
Pin Material	Gold plate over copper alloy	
Weight	0.7 ounces (20 grams)	

① These power converters require a minimum 20% loading to maintain specified regulation. Operation under no-load conditions will not damage these devices; however they may not meet all listed specifications.

② Application-specific input/output filtering can be recommended and perhaps added internally upon request. Contact DATEL Applications Engineering for details.

- ③ Units can be screened or modified for higher guaranteed isolation voltages. Contact DATEL Applications Engineering for details.
- ④ Units can be warranted or screened for lower-temperature operation. Contact DATEL Applications Engineering for details.

Single Output, Miniature, 1" x 1", 5 Watt, DC/DC Converters

UWR Models

Absolute Maximum Ratings				
Input Voltage: "D24" Models "D48" Models	40 Volts 80 Volts			
Input Reverse-Polarity Protection	Current must be < 6A. Brief duration only. Fusing recommended.			
Output Overvoltage Protection: 5V Outputs 12V Outputs 15V Outputs	6.8 Volts, limited duration 15 Volts, limited duration 18 Volts, limited duration			
Output Current	Current limited. Max. current and short-circuit duration are model dependent.			
Storage Temperature	–55 to +125°C			
Lead Temperature (soldering, 10 sec.)	+300°C			
These are stress ratings Exposure of devices	to any of these conditions may adversely			

These are stress ratings. Exposure of devices to any of these conditions may adversely affect long-term reliability. Proper operation under conditions other than those listed in the Performance/Functional Specifications Table is not implied.

TECHNICAL NOTES

Floating Outputs

Since these are isolated DC/DC converters, their outputs are "floating." Users may ground either the Common (pin 6) for normal usage or the positive side (+Output, pin 3) to effectively reverse the output polarity.

Filtering and Noise Reduction

All UWR 5 Watt DC/DC Converters achieve their rated ripple and noise specifications without the use of external input/output capacitors. In critical applications, input/output ripple and noise may be further reduced by installing low-ESR, tantalum or electrolytic capacitors across the input and/or output terminals. The capacitors should be located as close to the power converters as possible. Typical values are listed below. In many applications, using values greater than those listed will yield better results.

20µF, 50V
10µF, 100V
47μF, 10V, Low ESR
33µF, 20V, Low ESR

In critical, space-sensitive applications, DATEL may be able to tailor the internal input/output filtering of these units to meet your specific requirements. Contact our Applications Engineering Group for additional details.

Input Fusing

Certain applications and/or safety agencies may require the installation of fuses at the inputs of power conversion components. For DATEL UWR 5 Watt DC/DC Converters, you should use slow-blow type fuses with values no greater than 0.5A.



UWR Models

Single Output, Miniature, 1" x 1", 5 Watt, DC/DC Converters

Typical Performance Curves $(T_A = +25^{\circ}C)$

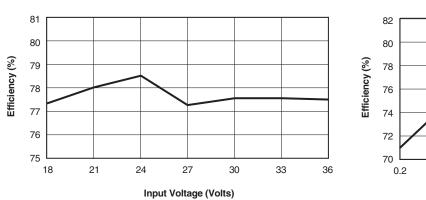
The performance curves below were derived from actual test data for a single model number (UWR-5/1000-D24). Since all devices in this Series have the same circuit topology, the performance curves are representative of all devices.

EFFICIENCY VS. INPUT VOLTAGE AND OUTPUT LOAD

Efficiency vs. Input Voltage

(Full-load conditions. Guaranteed efficiency = 75% at VIN = 24V)

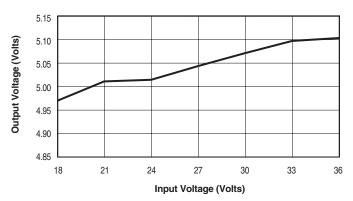
Efficiency vs. Output Load (VIN = nominal = 24V. Guaranteed efficiency at full load = 75%)



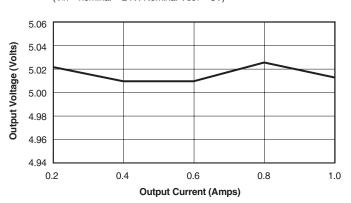
LINE REGULATION

LOAD REGULATION

Output Voltage vs.Input Voltage (Full-load conditions. No mi nal Vout = 5V)



0.4



0.6

Output Current (Amps)

0.8

1.0



www.murata-ps.com

Output Voltage vs. Output Load (VIN = nominal = 24V. Nominal VOUT = 5V)

UWR Models

CUSTOM CAPABILITIES

DATEL's world-class design, development and manufacturing team stands ready to work with you to deliver the exact power converter you need for your demanding, large volume, OEM applications. And ... we'll do it on time and within budget!

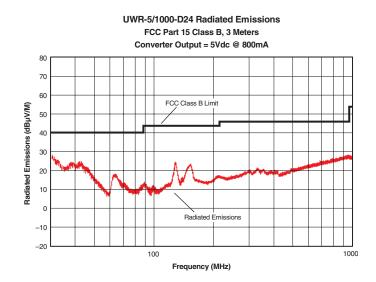
Our experienced applications and design staffs; quick-turn prototype capability; highly automated, SMT assembly facilities; and in-line SPC quality-control techniques combine to give us the unique ability to design and deliver any quantity of power converters to the highest standards of quality and reliability.

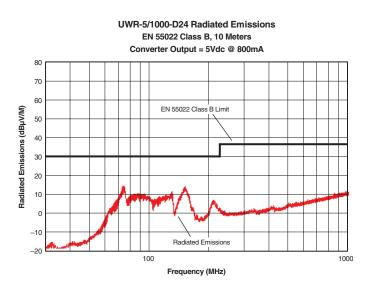
We have compiled a large library of DC/DC designs that are currently used in a variety of telecom, medical, computer, railway, aerospace and industrial applications. We may already have the converter you need.

Contact us. Our goal is to provide you the highest-quality, most cost-effective power converters available.

Single Output, Miniature, 1" x 1", 5 Watt, DC/DC Converters

If you're designing with EMC in mind, please note that all of DATEL's UWR 5 Watt DC/DC Converters have been characterized for radiated and conducted emissions in our new EMI/EMC laboratory. Testing is conducted in an EMCO 5305 GTEM test cell utilizing EMCO automated EMC test software. Radiated emissions are tested to the limits of FCC Part 15, Class B and CISPR 22 (EN 55022), Class B. Correlation to other specifications can be supplied upon request. Radiated emissions plots to FCC and CISPR 22 for model UWR-5/1000-D24 appear below. Its performance is typical of all models in the Family. Published EMC test reports are available for each model number. Contact DATEL's Applications Engineering Department for details.









UWR Models

Single Output, Miniature, 1" x 1", 5 Watt, DC/DC Converters

muRata Ps Murata Power Solutions

Murata Power Solutions, Inc. 11 Cabot Boulevard, Mansfield, MA 02048-1151 U.S.A. Tel: (508) 339-3000 (800) 233-2765 Fax: (508) 339-6356

www.murata-ps.com email: sales@murata-ps.com ISO 9001 REGISTERED

Murata Power Solutions, Inc. makes no representation that the use of its products in the circuits described herein, or the use of other technical information contained herein, will not infringe upon existing or future patent rights. The descriptions contained herein do not imply the granting of licenses to make, use, or sell equipment constructed in accordance therewith. Specifications are subject to change without order. © 2009 Murata Power Solutions, Inc. DS-0316 02/07/08



USA:	Tucson (Az), Tel: (800) 547 2537, email: sales@murata-ps.com
Canada:	Toronto, Tel: (866) 740 1232, email: toronto@murata-ps.com
UK:	Milton Keynes, Tel: +44 (0)1908 615232, email: mk@murata-ps.com
France:	Montigny Le Bretonneux, Tel: +33 (0)1 34 60 01 01, email: france@murata-ps.com
Germany:	München, Tel: +49 (0)89-544334-0, email: munich@murata-ps.com
Japan:	Tokyo, Tel: 3-3779-1031, email: sales_tokyo@murata-ps.com Osaka, Tel: 6-6354-2025, email: sales_osaka@murata-ps.com Website: www.murata-ps.jp
China:	Shanghai, Tel: +86 215 027 3678, email: shanghai@murata-ps.com Guangzhou, Tel: +86 208 221 8066, email: guangzhou@murata-ps.com

Technical enquiries email: sales@murata-ps.com, tel: +1 508 339 3000