

## **NMXSO Series**

Isolated 5W Regulated Single & Dual Output DC/DC Converters



### **FEATURES**

RoHS	comp	liant
------	------	-------

Single or dual output

1kVDC isolation

■ Pin compatible with NMXU series

■ Power density 0.53W/cm<sup>3</sup>

■ UL 94V-0 package material

Footprint 9.52cm<sup>2</sup>

Industry standard pinout

■ 5V & 12V input

■ 5V, 12V & 15V output

Short circuit protected

Internal SMD construction

Fully encapsulated with toroidal magnetics

Output regulation 0.5%

PCB mounting

#### **DESCRIPTION**

The NMXSO series of DC/DC converters is particularly suited to isolating and/or converting DC power rails. The galvanic isolation allows the device to be configured to provide an isolated negative rail in systems where only positive rails exist. The devices are particularly suited for use in distributed power systems where there is low variation in the bus voltage levels.

SELECTION GUIDE							
Order Code	Nominal Input Voltage	Output Voltage	Output Current	Efficiency Typ.	Isolation Capacitance	Output Power	MTTF <sup>1</sup>
	V	V	Α	%	pF	W	kHrs
NMXD0505SOC	5	±5	±0.5	65	30.5	5.0	565
NMXD0512SOC	5	±12	±0.235	65	37.7	5.6	146
NMXD0515SOC	5	±15	±0.2	65	36.6	6.0	83
NMXD1205SOC	12	±5	±0.5	65	40.5	5.0	162
NMXD1212SOC	12	±12	±0.235	65	74.8	5.6	89
NMXD1215SOC	12	±15	±0.2	65	65.7	6.0	61
NMXS0505SOC	5	5	1.0	65	37.4	5.0	811
NMXS0512S0C	5	12	0.470	65	37.1	5.6	265
NMXS0515S0C	5	15	0.4	65	33.3	6.0	157
NMXS1205S0C	12	5	1.0	65	46.6	5.0	177
NMXS1212S0C	12	12	0.470	65	55.0	5.6	122
NMXS1215S0C	12	15	0.4	65	60.0	6.0	93

When operated **with** additional external load capacitance the rise time of the input voltage will determine the maximum external capacitance value for guaranteed start up. The slower the rise time of the input voltage the greater the maximum value of the additional external capacitance for reliable start up.

INPUT CHARACTERISTICS					
Parameter	Conditions	Min.	Тур.	Max.	Units
Voltago rango	Continuous operation, 5V input types	4.5	5.0	5.5	
Voltage range	Continuous operation, 12V input types	10.8	12.0	13.2	V
Reflected ripple voltage	BW=DC to 20MHz, all output types			150	mV

OUTPUT CHARACTERISTICS					
Parameter	Conditions	Min.	Тур.	Max.	Units
Rated power	T <sub>A</sub> = 0°C to 70°C			5.0	W
Voltage output accuracy				±3	%
Line regulation	High V <sub>IN</sub> to low V <sub>IN</sub>			±0.5	%
Load Regulation	10% load to rated load			0.5	%
Ripple and Noise	BW=DC to 20MHz, all output types			150	mV p-p

ABSOLUTE MAXIMUM RATINGS	
Short-circuit protection <sup>2</sup>	15 seconds
Lead temperature 1.5mm from case for 10 seconds	300°C
Input voltage V <sub>IN</sub> , NMXS005 types	7V
Input voltage V <sub>IN</sub> , NMXSO12 types	15V

<sup>1.</sup> Calculated using MIL-HDBK-217F with nominal input voltage at full load.





Supply voltage must be disconnected at the end of the short circuit duration.
 All specifications typical at TA=25°C, nominal input voltage and rated output current unless otherwise specified.



## **NMXSO Series**

## Isolated 5W Regulated Single & Dual Output DC/DC Converters

<b>ISOLATION CHARACTERISTI</b>	ISOLATION CHARACTERISTICS					
Parameter	Conditions	Min.	Тур.	Max.	Units	
Isolation test voltage	Flash tested for 1 second	1000			VDC	
Resistance	Viso= 1000VDC	1			GΩ	

GENERAL CHARACTERISTICS					
Parameter	Conditions	Min.	Тур.	Max.	Units
Switching frequency	All input types		70		kHz

TEMPERATURE CHARACTERISTICS					
Parameter	Conditions	Min.	Тур.	Max.	Units
Specification	All output types	0		70	
Storage		-55		100	°C
Case Temperature above ambient	All output types		30		
Cooling	Free air convection				

#### **Rohs Compliance Information**



This series is compatible with RoHS soldering systems with a peak wave solder temperature of 300°C for 10 seconds. The pin termination finish on this product series is Matte Tin over Nickel Preplate. The series is backward compatible with Sn/Pb soldering systems.

For further information, please visit www.murata-ps.com/rohs

### **TECHNICAL NOTES**

#### **ISOLATION VOLTAGE**

'Hi Pot Test', 'Flash Tested', 'Withstand Voltage', 'Proof Voltage', 'Dielectric Withstand Voltage' & 'Isolation Test Voltage' are all terms that relate to the same thing, a test voltage, applied for a specified time, across a component designed to provide electrical isolation, to verify the integrity of that isolation.

Murata Power Solutions NMXSO series of DC/DC converters are all 100% production tested at their stated isolation voltage. This is 1kVDC for 1 second.

A question commonly asked is, "What is the continuous voltage that can be applied across the part in normal operation?"

For a part holding no specific agency approvals, such as the NMXSO series, both input and output should normally be maintained within SELV limits i.e. less than 42.4V peak, or 60VDC. The isolation test voltage represents a measure of immunity to transient voltages and the part should never be used as an element of a safety isolation system. The part could be expected to function correctly with several hundred volts offset applied continuously across the isolation barrier; but then the circuitry on both sides of the barrier must be regarded as operating at an unsafe voltage and further isolation/insulation systems must form a barrier between these circuits and any user-accessible circuitry according to safety standard requirements.

#### REPEATED HIGH-VOLTAGE ISOLATION TESTING

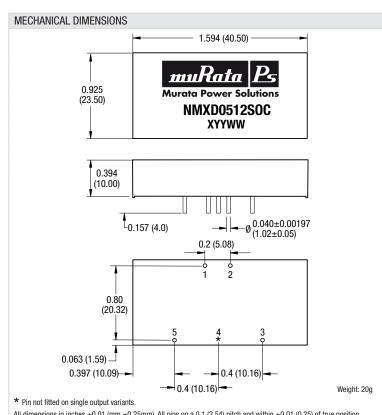
It is well known that repeated high-voltage isolation testing of a barrier component can actually degrade isolation capability, to a lesser or greater degree depending on materials, construction and environment. The NMXSO series has toroidal isolation transformers, with no additional insulation between primary and secondary windings of enameled wire. While parts can be expected to withstand several times the stated test voltage, the isolation capability does depend on the wire insulation. Any material, including this enamel (typically polyurethane) is susceptible to eventual chemical degradation when subject to very high applied voltages thus implying that the number of tests should be strictly limited. We therefore strongly advise against repeated high voltage isolation testing, but if it is absolutely required, that the voltage be reduced by 20% from specified test voltage.

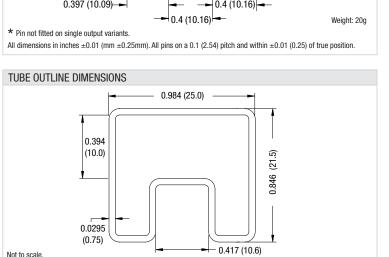
This consideration equally applies to agency recognized parts rated for better than functional isolation where the wire enamel insulation is always supplemented by a further insulation system of physical spacing or barriers.



Isolated 5W Regulated Single & Dual Output DC/DC Converters

#### PACKAGE SPECIFICATIONS

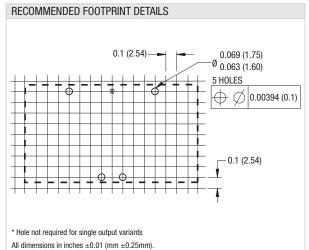




#### PIN CONNECTIONS

Single Output Variants		
Pin Function		
1	-Vin	
2	+Vin	
3	<b>+V</b> out	
4	Not fitted	
5	-Vout	

Dual Output Variants		
Pin Function		
1	-VIN	
2	+VIN	
3	+Vout	
4	Common	
5	<b>-V</b> out	



# muRata Ps Murata Power Solutions

Murata Power Solutions, Inc.

All dimensions in inches  $\pm 0.01$  (mm  $\pm 0.25$ mm).

11 Cabot Boulevard, Mansfield, MA 02048-1151 U.S.A. Tel: (508) 339-3000 (800) 233-2765 Fax: (508) 339-6356

www.murata-ps.com email: sales@murata-ps.com ISO 9001 REGISTERED

Murata Power Solutions, Inc. makes no representation that the use of its products in the circuits described herein, or the use of other technical information contained herein, will not infringe upon existing or future patent rights. The descriptions contained herein do not imply the granting of licenses to make, use, or sell equipment constructed in accordance therewith. Specifications are subject to change without notice.

USA: Mansfield (MA), Tel: (508) 339-3000, email: sales@murata-ps.com
Canada: Toronto, Tel: (866) 740 1232, email: toronto@murata-ps.com

**UK:** Milton Keynes, Tel: +44 (0)1908 615232, email: mk@murata-ps.com

France: Montigny Le Bretonneux, Tel: +33 (0)1 34 60 01 01, email: france@murata-ps.com

**Germany:** München, Tel: +49 (0)89-544334-0, email: munich@murata-ps.com **Japan:** Tokyo, Tel: 3-3779-1031, email: sales\_tokyo@murata-ps.com

Osaka, Tel: 6-6354-2025, email: sales\_osaka@murata-ps.com Website: www.murata-ps.jp

China: Shanghai, Tel: +86 215 027 3678, email: shanghai@murata-ps.com

Guangzhou, Tel: +86 208 221 8066, email: guangzhou@murata-ps.com